



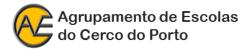


MEETING IN PORTO

Times in the schedule are Porto local times.

Porto time zone is GMT / La Sénia, Zagreb and Lowicz are at GMT+1 / Thessaloníki and Aradippou are at GMT+2

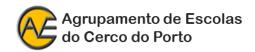
WHEN	WHAT	WHAT TO DO	WHO
DAY 0 16h February Tuesday 10h30 / 11h30 / 12:30h	Icebreaking conversations with Zoom Breakout Rooms	First, brief introduction by the teachers from each country, make them co-hosts Second, split pupils in international workgroups and let them talk (Instructions in files Day-0 on the drive)	1 teacher from each country
DAY 1 22th February Monday			
8h30 / 9h30 / 10h30	Welcome ceremony at school Message from the Principal Video from each country delegation Presenting the Mobility WorkGroups	Videoconference ZOOM, beamer, sound system, we show the videos of each country delegation Topic: pupils presenting themselves Duration: 5 minutes Format. Horizontal view Deadline: 17th February	Presenter: Porto Audience: other countries
9h / 10h / 11h	Getting to know – showing round the school Video Presentation of the School - Drone Filming Video Presentation- Agrupamento Escolas do Cerco do Porto	Videoconference	Presenter: Porto Audience: other countries
9h45 / 10h45 / 11h45	Break		







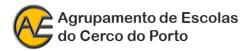
10h15 / 11h15 / 12h15	Cultural Heritage - Portugal / Porto	Videoconference Students from Porto- Portugal take charge and present some items of our cultural heritage!	Presenter: Porto Audience: other countries
10h45 / 11h45 / 12h45	Quizizz Cooperative activity	Videoconference, smartphones/laptops	Presenter: Porto Participants: other countries
11h00 / 12h00 / 13h00	Break		
11h30 / 12h30 / 13h30	Teachers Meeting Reflexion Meeting-group discussion	Videoconference Zoom	All Teachers (2 from each country minimum)
12h30 / 13h30 / 14h30	End of activities		
14h30/ 15h30 /16h30 AfterNoon (max 1 hour)	Google Slide presentations about Porto Cultural Heritage Synchronous and Asynchronous activity	Each student from Porto shares a Google Slide with the gmail accounts of each team and they can share the document and meet via Google Meet and talk with each other online	All pupils
19h / 20h / 21h	Living Porto Virtual Dinner Folk Music Show	Using the Streamyard platform, it will be transmitted live to Youtube, we will share a traditional dish from Oporto and a small concert which reflects our rich musical heritage.	Presenter: Porto Audience: other countries







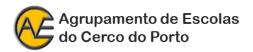
DAY 2			
23th February Tuesday			
8h30 / 9h30 / 10h30	3D Printing Workshop TINKERCAD using online platform the different group of students will learn how to make a 3d object	to be online only need a	Presenter: Porto Participants: Students from all countries Material needed: Computer with Internet Connection (2 for pc), TINKERCAD
10h00 / 11h00 / 12h00	Break		
10h30 / 11h30 / 12h30	Microbits Workshop using online programming platform the students will be able to produce nice apps using Microbits	Each country can participate with two students inside the classroom https://classroom.microbit.org/ and the other 8 from each country can do it on https://makecode.microbit.org/ they can also test and witness on their own the work in progress and test the code we are writing.	Presenter: Porto Participants: Students from all countries Material needed: Computer with Internet Connection (2 for pc) https://microbit.org/
12h00 / 13h00 / 14h00	Teachers meeting	Videoconference	All Teachers (2 from each country minimum)
13h00 / 14h00 / 15h00	End of activities		







AfterNoon 14h30 / 15h30 / 16h30	Thinking the past looking to the future (part one) Objective: working cooperatively to create a 3D image (Tinkercad) or an App (Microbits) related to the cultural heritage in Porto.		
19h / 20h / 21h	Living Porto Virtual Dinner Folk Music Show	Using the Streamyard platform, it will be transmitted live to Youtube. We will share a traditional dish from Oporto and a small concert which reflects our rich musical heritage.	Presenter: Porto Audience: other countries







DAY 3			
24th February Wendesday			
8h30 / 9h30/ 10h30 (30 minutes max)	Recording video for the Bye-Bye Party (see instructions below)	videos of each country delegation Topic: pupils and teachers say goodbye!!	Students from all countries
9h00 / 10h00 / 11h00 (max 1 hour)	Thinking the past looking to the future (part two) Prepare the oral part of the Presentations, technical arrangements, sorting the order of the groups	International cooperative activity. Students prepare, using the web 2.0 tools that they know, presentations about the work they did in the workshops	Students from all countries
10h00 / 11h00/ 12h00	Break		
10h30 / 11h30 / 12h 30	Thinking the past looking to the future (part three) Students present work done in the workshops! Each Country	Using Google meet / Zoom / Skype each group of students makes their presentation	Rubric, T-S, S-S, selfS assessments, google forms
12h00/13h00/14h00	End the activities		
14h30 /15h30 /16h30	Reflexion Meeting-group discussion	Using Zoom / teachers / one student from each country	Teachers / Students from all countries (to avoid too much noise maybe it's better to choose one student from each country to participate while the others watch) + Google Form for everyone
19h / 20h / 21h	Bye Bye - Party	To have every students group makes a small video saluting everybody and saying goodbye and a message of hope and we post it all in a live stream	Maximum 3 minutes video!! Please deliver at least at the end of 2nd day!